

How to:

Manually close a case

Date: 05 June 2019

Owner: MedCo Registration Solutions



Introduction

In accordance with User Agreements, Direct Medical Experts (DMEs) and Medical Reporting Organisations (MROs) must close cases and provide information where they have been selected and have knowledge that a **Formal Instruction/examination** is not being progressed as this is covered by the requirement to provide Database Data.

This document provides instructions on how to close a case for reasons other than uploading case data. DMEs / MROs must provide information to MedCo why they are closing the case.

The options available are;

- · The claimant did not attend
- The instructing party cancelled the selection
- No formal instructions received
- Not a soft tissue injury claim



How to close a case?

Note: You can only close one case at a time.

To close a case follow the steps below;

1. On the Outstanding Cases screen use the filters to retrieve the case(s) that you wish to close.

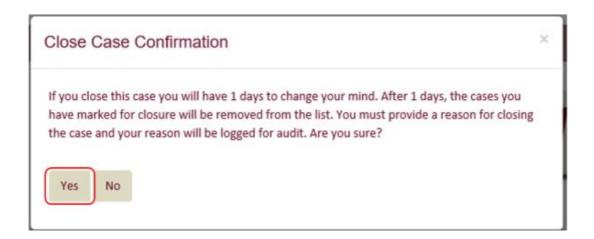
<u>Tip:</u> Use the From Selection Date and To Selection Date fields to retrieve as many cases as possible.

2. The tabulated results will have two Action columns: **Upload Data** and **Close**. Select Close for the case you wish to remove from the list.

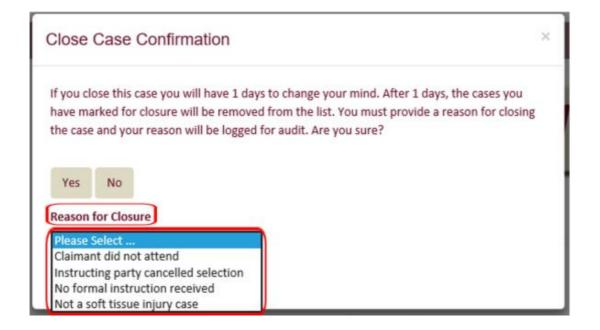




3. A message will be displayed to notify you that you will have to provide a reason for closing the case and that it can be reopened within a set number of days if the circumstances change for the case. Click **Yes** to proceed to close the case.

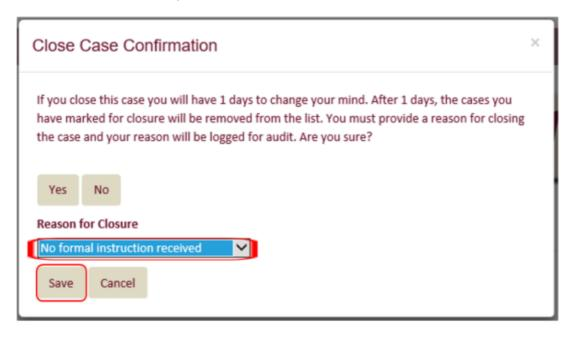


4. Select one of the **Reason for Closure** from the dropdown list.

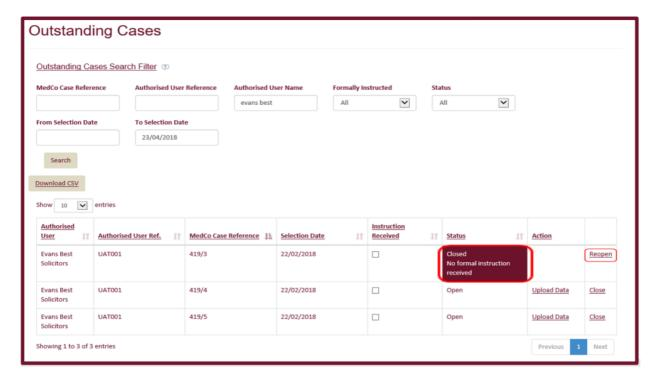




5. Select **Save** to confirm your decision.



- 6. Having saved the Reason for Closure you are then returned to your list of search results on the Outstanding Cases screen.
- 7. The case that has just been closed will be highlighted for a set number of days during which time you are able to reopen it if the circumstances have changed. See example below.





8.	After this set number of days, it will be permanently removed from your list of cases and will
	no longer appear in a search result.

\sim	エコージョン・コレーココ	l (l		○ /Λ -: /	^ f (!	(In a line a line in a lin
u		I CASAS LISA tha	Sparch for i	I INCAM/ARCHIVAM (Cases function on	tha main manii
Ο.	I O VICW CIOSCO	1 64363 436 111	- Ocaron ion i		Jases Iuliellell ell	uicinalii illelia.